

# CULTURAL HERITAGE CONSERVATION OF "THE UNITED STATE ARMY TRANSPORT (USAT) LIBERTY" SHIPWRECK SITE AS A SUSTAINABLE SCUBA DIVING ECOTOURISM

Dwi Budi WIYANTO<sup>1,2\*</sup>, Nuddin HARAHAB<sup>2</sup>, RUDIANTO<sup>2</sup>, Aida SARTIMBUL<sup>2</sup>

 <sup>1</sup> Study Programe of Marine Science, Faculty of Marine Science and Fisheries, Udayana University. Kampus Bukit Jimbaran street, Kuta Selatan District, Badung Region-Bali Province, 80361, Indonesia.
 <sup>2</sup> Marine and Fisheries Doctoral Study, Faculty of Fisheries and Marine Science, Brawijaya University Malang. Veteran Street, Ketawanggede, Lowokwaru District, Malang City, East Java 65145, Indonesia

#### Abstract

The "USAT LIBERTY" shipwreck site is a US warship which sank due to a torpedo hit from a Japanese submarine. Presently, the cultural heritage of the shipwreck site is a scuba diving eco-tourism area, with an average of 150 visitors per day. This study therefore aims to examine the sustainability status of scuba diving ecotourism conservation at the USAT Liberty shipwreck site by analyzing the ecology, economics, socio-cultural, legal and institutional, infrastructure and technology using the Multi-Dimensional Scaling (MDS) method. The results showed that the ecological dimension was in an almost unsustainable status at 48.01, while the economic, legal and institutional dimensions were in a quite sustainable status at 74.93 and 68.78, respectively. The socio-cultural dimension of infrastructure and technology is in a very sustainable status at 02.3 and 76.66. Therefore, to solve this problem, a sustainable strategic steps are needed, such as (1) rehabilitation of coral reef ecosystems, (2) Establishment of small and medium businesses (SME) for local communities, (3) improvement of the planning and management system, (4) Establishment of environmental and law enforcement systems, and (5) Establishment of a legislative system for ecotourism planning.

Keywords: Conservation; USAT Liberty shipwreck; Sustainable ecotourism, Scuba diving

#### Introduction

The coastal area is a tourism asset supported by prospective geological features such as coral reefs particularly the hard corals which are suitable for diving and snorkeling. It contributes immensely to the maintenance of biodiversity and the ecosystem [1]. One of such areas, is the Tulamben waters, which is a prospective tourist site, with various types of coral fish and reefs, however, due to the richness of its biota, it is the best place for snorkeling and diving tours on the Bali Island [2].

The US ship was sunk after being hit by a Japanese submarine torpedo on the 11<sup>th</sup> of January, 1942 while on a cruise across the Lombok Strait [3]. This site is visited by an average of 150 divers daily and the ship is 30 meters beneath the sea. Subsequently, during the holiday season, there are approximately 200-250 divers per day. The ecological community of the coral reef has a limit or carrying capacity of 5,000 dives per year (100 divers per week - 15 per day), and when its values are above, it causes the ecosystem to deteriorate [4]. The damages to underwater archaeological sites by humans are minimal compared to natural disasters [5].

<sup>\*</sup> Corresponding author: budi.wiyanto@unud.ac.id

Additionally, the pressure exerted by human activities on the natural resources in the coastal and small islands tends to have an impact on ecological sustainability [6, 7].

The underwater archaeology is a national asset that needs to be appropriately and reasonable managed. Its existence is not only a historical record that is evident in Indonesia's journey towards civilization, rather it also needs to be developed and utilized, because it is beneficial to the development of science. In accordance with the high potential and activities at the site, it is necessary to research on the conservation of sustainable scuba diving ecotourism. This study therefore is aimed at determining the sustainability status of scuba diving ecotourism at the USAT Liberty shipwreck site, and it was observed that the preservation of underwater archaeological resources tends to support these activities and also aids the local communities to become prosperous. This study employed a multidimensional scaling method to assess the sustainability status of scuba diving ecotourism at the site by interpreting/describing the proximity of all the variables [8].

## Experimental

### Area of study

This research was conducted at the "USAT Liberty" shipwreck site located in Tulamben Village, Kubu District, Karangasem Regency, Bali, with coordinates at 8°16'24" South latitude and 115°35'33.1" East longitude and 8°16'27.8". The "USAT Liberty" shipwreck was at a depth of 7 - 30 meters on the water surface. The study area is shown in figure 1.



Fig. 1. Site location

### The data used acquired from various sources

Primary data were obtained through in situ samplings and analyzed in the laboratory, while interviews were conducted using structured questionnaires which were distributed to the respondents including government officials, divers, tourism entrepreneurs, Tulamben tourism managers and dive guides, labor workers, local and foreign tourists. Secondary data were obtained from government agencies and results from previous relevant researches.

# Sustainability analysis

The sustainability status of the scuba diving ecotourism conservation at the "USAT Liberty" shipwreck site was analyzed with the Multidimensional Scaling (MDS) approach using the RapFish (Rapid Appraisal for Fisheries). The software consists of 5 dimensions, such as ecology, economics, social and culture, law and institutions, infrastructure and technology. Sustainability status is determined following the index value generated by assigning a score to each dimension which consists of several attributes measured both qualitatively and quantitatively according to the basic needs. Furthermore, each attribute is given a score in

accordance with the field observations and literature. The dimensions and attributes used in assessing sustainability status are shown in Table 1.

Table 1. Dimensions and	d attributes of scuba di	ving ecotourism s	sustainability [9, 10]

Ecological Dimension         Ecological Dimension           I         The suitability of scaba diving         0: 1:         Ecotarism suitability index (IKW): (0 = Not suitable (N): IKW <25%); (1 = conditional Suitable (S3): IKW 255%); (2 = Suitable (S2): IKW >50-75%); (3 = Conditional Suitable (S3): IKW 255%); (1 = medium polluted); (2 = medium during scaba diving ecotarism in suitability matrix (0 = havity pollutod); (1 = medium polluted); (2 = (3 = 75.10%))           2         Physical Carrying capacity of ecotarism suitability matrix (0 = cotarism (0 = -024.9%); (1 = 25.49.9%); (2 = 50.74.9%; (2 = 57.49.5%); (2 = 57.49.5%); (2 = 57.412); (3 = 7.410.6%)           3         Status of water pollution         (1; Based on pollutant status: (0 = havity pollutod); (1 = medium polluted); (2 = 23, 2 < 7.412); (3 = 12)           6         Number of life form types         (1; Based on the suitability matrix of scuba diving ecotourism: (0 = -20; (1 = 20, 23, 23, -23), (2 = 50.10); (3 = >10)           7         Diversity index of coral fish         (1; Based on the suitability matrix of scuba diving ecotourism: (0 = -20); (1 = 20, 23, 23, -25), (2 = -54.80), (3 = >80)           10         Brightness of waters         (1; Based on the suitability matrix of scuba diving ecotourism: (0 = -50); (1 = 20-23); (2 = -15.20), (3 = -15)           12         Water dept         (1; Based on the suitability matrix of scuba diving ecotourism: (0 = -50); (1 = 20-23); (2 = -15.20), (3 = -15)           12         Water dept         (1; C = 16.20), (3 = >10)         (1; E ased on the suitability matrix of scuba diving ecotourism: (0 = -50); (1 = 20-	No	Attribute	Score	Score Criteria
ecotourism2; 3Conditional Suitable (S2): IKW 25.90%; (2 = Suitable (S2): IKW 25.90%; (3 = Conditional Suitable (S3): IKW 25.90%;2Physical carrying capacity of ecotourism during such adving ecotourism during such adving ecotourism during such adving ecotourism (PCC): (0 = above PCC); (1 = according to PCC); (2 = under PCC)3Status of water pollution(1: Based on pollutant status: (0 = heavily polluted); (1 = medium polluted); (2 = 2; 3 (3 = 75.100%)4Percentage of live coral(0: 1: Percentage of live coral for a good condition)5Number of life form types(2: 3 = 75.100%)6Number of ref fish species(0: 1: Based on the suitability matrix of scuba diving ecotourism: (0 = <4); (1 = 4.7); (2 = 2; 3 < <50); (2 = 50.100; (3 > 100)7Diversity index of coral fish(0: 1: Based on the suitability matrix of scuba diving ecotourism: (0 = <0); (1 = medium dominance); (2 = low dominance)	Ecolo	0		
<ol> <li>Physical carrying capacity of economic number of visitors (PCC): (0 = above PCC); (1 = according to PCC); (2 = under PCC)</li> <li>Staus of water pollution</li> <li>Percentage of live coral inder PCC)</li> <li>Percentage of live coral inder PCC (2 = under PCC)</li> <li>Percentage of live coral according to PCC); (2 = 0.24.9%); (1 = 25-49.9%); (2 = 50.74.9%; (2 = 74.12%); (3 = 75.10%)</li> <li>Number of life form types</li> <li>Number of reef fish species</li> <li>Piversity index of coral fish</li> <li>Piter according to PCC); (1 = medium polluted); (1 = medium polluted); (2 = 0.24.9%); (1 = 2.5-49.9%); (2 = 50.74.9%; (2 = 50.74.9%; (2 = 74.12%); (3 = -12)</li> <li>Number of reef fish species</li> <li>Piversity index of coral fish</li> <li>Piter according to PCC); (2 = 1000); (3 = 20100); (3 = 20100); (3 = 20100); (3 = 20100); (3 = 20100); (3 = 20100); (3 = 20100); (3 = 20100); (3 = 20100); (3 = 20100); (3 = 20100); (3 = 20100); (3 = 20100); (1 = medium dominance); (2 = low dominance)</li> <li>Dominance index of coral fish</li> <li>Piter apple (2 = 57.540); (3 = 0.15)</li> <li>Current speed</li> <li>Pite according to PCC); (2 = 30.800; (3 = 80)</li> <li>Current speed</li> <li>Pite according to PCC); (2 = above PCC); (1 = ina ccording to PCC); (2 = 10.8300; (1 = 0.500); (2 = 30.50);</li></ol>	1			Conditional Suitable (S3): IKW 25-50%); (2 = Suitable (S2): IKW> 50-75%); (3 =
3       Status of water pollution       0; 1;       Based on pollutant status: (0 = heavily polluted); (1 = medium polluted); (2 = 0; 14, 9%); (2 = 50-74.9%;	2	5 6 1 5	0; 1; 2	Optimum number of visitors (PCC): (0 = above PCC); (1 = according to PCC); (2 =
4       Percentage of live coral       0:1: Percentage of live coral coverage: (0 = 0-24.9%); (1 = 25-49.9%); (2 = 50-74.9%;         5       Number of life form types       2:3       (3 = 75-100%)         6       Number of ref fish species       2:3       (-12) (-2) (-2)         7       Diversity index of coral fish       0:1: Based on the suitability matrix of scuba diving ecotourism: (0 = <20); (1 = 20- 2:5) (2 = 000); (2 = 100)         7       Diversity index of coral fish       0:1: Based on the suitability matrix of scuba diving ecotourism: (0 = <20); (1 = medium uniformity); (2 = lingh uniformity); (2 = lingh uniformity); (2 = lingh uniformity); (2 = lingh uniformity);	3			Based on pollutant status: (0 = heavily polluted); (1 = medium polluted); (2 =
5       Number of life form types       0:1:       Based on the suitability matrix of scuba diving ecotourism: $(0 = <4)$ ; $(1 = 4-7)$ ; $(2 = <2, < < $	4	e	0; 1;	Percentage of live coral coverage: $(0 = 0.24.9\%)$ ; $(1 = 25.49.9\%)$ ; $(2 = 50.74.9\%)$ ;
6       Number of reef fish species       0: 1;       Based on the suitability matrix of scuba diving ecotourism: (0 = <20); (1 = 20, <20); (2 = <000); (3 = 0100); (3 = 0100)	5	0	0; 1;	Based on the suitability matrix of scuba diving ecotourism: $(0 = \langle 4 \rangle; (1 = 4-7); (2 = 1))$
8       Uniformity index of coral fish       0; 1: 2       Based on the uniformity index (D; ): (0 = small uniformity); (1 = medium uniformity); (2 = high uniformity);         9       Dominance index of coral fish       0; 1: 2       Based on des uniability matrix of scuba diving ecotourism: (0 = <20); (1 = 20, 2; 3	6	Number of reef fish species	0; 1;	Based on the suitability matrix of scuba diving ecotourism: $(0 = \langle 20 \rangle); (1 = 20)$
8       Uniformity index of coral fish       0; 1: 2       Based on the uniformity index (D; ): (0 = small uniformity); (1 = medium uniformity); (2 = high uniformity);         9       Dominance index of coral fish       0; 1: 2       Based on des uniability matrix of scuba diving ecotourism: (0 = <20); (1 = 20, 2; 3	7	Diversity index of coral fish		
10Brighness of waters $= 1 \text{ low dominance}$ )11Current speed0; 1;Based on the suitability matrix of scuba diving ecotourism: $(0 = <20)$ ; $(1 = 20 - <20)$ ; $(2 = 50-80)$ ; $(3 = > 80)$ 11Current speed0; 1;Based on the suitability matrix of scuba diving ecotourism: $(0 = > 50)$ ; $(1 = > 30-50)$ ; $2;$ $(2 = > 15-20)$ ; $(3 = 6-15)$ 12Water depth0; 1;Based on the suitability matrix of scuba diving ecotourism: $(0 = > 30)$ ; $(1 = > 20-30)$ ; $2;$ $(2 = > 15-20)$ ; $(2 = = 0.5-20)$ ; $(2 = -0.5-20)$ 2Local own revenue (PAD)0; 1; 2Optimum number of visitors (PCC): $(0 = above PCC)$ ; $(1 = in accordance with PCC); (2 = under PCC)2Local own revenue (PAD)0; 1; 2Increased local own revenue (PAD) (0 = decreased); (1 = constant); (2 = increasing)3Age of labor0; 1; 2Treen opposition of the labor in the field of ecotourism business (0 = dominated by pouth)4Job opportunities0; 1; 2Treen of local employment opportunities (0 = decreasing); (1 = constant); (2 = increasing)5Increasing the local people's increasing0; 1; 2Profit from the ecotourism business (0 = < average of minimum wage); (1 = same as minimum wage); (2 = > average of minimum wage)7Ecotourism business profit to; 1; 2Profit from the contribute); (2 = exist and greatly contribute)8Business supporting ecotourism0; 1; 2Frequency of CSR funds provided for conservation (0 = not available) (1 = stable); (2 = available; as ufficient); (2 = available regularly)6Conservation funds allocation0; 1; 2Frequency of CSR funds provided by entrepreneurs (0 = never done); $				Based on the uniformity index (E) :( $0 = \text{small uniformity}$ ); ( $1 = \text{medium}$
2: 3 $<50$ ; $(2 = 50-80)$ ; $(3 = 50)$ 11Current speed0; 1;Based on the suitability matrix of scuba diving ecotourism: $(0 => 50)$ ; $(1 => 30-50)$ ;12Water depth0; 1;Based on the suitability matrix of scuba diving ecotourism: $(0 => 30)$ ; $(1 => 20-30)$ ;12Water depth0; 1;Based on the suitability matrix of scuba diving ecotourism: $(0 => 30)$ ; $(1 => 20-30)$ ;1Number of tourist visits0; 1; 2Optimum number of visitors (PCC): $(0 = above PCC)$ ; $(1 = in accordance with PCC); (2 = under PCC)2Local own revenue (PAD)0; 1; 2Increasing)3Age of labor0; 1; 2Increasing)4Job opportunities0; 1; 2Increasing)5Increasing the local people's0; 1; 2Comparison double d$	9	Dominance index of coral fish	0; 1; 2	
122: 3 (2 = 15-30); (3 = 0-15)2: 4 (2 = 15-30); (3 = 0-15)12Water depth0; 1; (2 = 0.5-20); (3 = 0-15)1Number of tourist visits0; 1; 2Optimum number of visitors (PCC); (0 = above PCC); (1 = in accordance with PCC); (2 = under PCC)2Local own revenue (PAD)0; 1; 2Increased local own revenue (PAD)0; 1; 23Age of labor0; 1; 2The composition of the labor in the field of ecctourism business (0 = dominated by parents); (1 = parents and youth balanced); (2 = dominated by youth)4Job opportunities0; 1; 2The composition of the labor in the field of ecctourism business (0 = dominated by parents); (1 = parents and youth balanced); (2 = dominated by youth)5Increasing the local people's0; 1; 2Comparison between capital and profits (0 = loss); (1 = no profit); (2 = profit) 	10	Brightness of waters		
2; 3       (2 => 15-20); (3 = 6-15)         Economic Dimension         1       Number of tourist visits       0; 1; 2       Optimum number of visitors (PCC): (0 = above PCC); (1 = in accordance with PCC); (2 = under PCC)         2       Local own revenue (PAD)       0; 1; 2       Increasing         3       Age of labor       0; 1; 2       The composition of the labor in the field of ecotourism business (0 = dominated by parents); (1 = parents and youth balanced); (2 = dominated by youth)         4       Job opportunities       0; 1; 2       The composition of the labor in the field of ecotourism business (0 = < average of increasing)	11	Current speed		
1       Number of tourist visits       0; 1; 2       Optimum number of visitors (PCC): (0 = above PCC); (1 = in accordance with PCC); (2 = under PCC)         2       Local own revenue (PAD)       0; 1; 2       Increased local own revenue (PAD) (0 = decreased); (1 = constant); (2 = increasing)         3       Age of labor       0; 1; 2       The composition of the labor in the field of ectourism business (0 = dominated by youth)         4       Job opportunities       0; 1; 2       Trend of local employment opportunities (0 = decreasing); (1 = constant); (2 = increasing)         5       Increasing the local people's income       0; 1; 2       Coda community income level from ecotourism business (0 = < average of minimum wage); (1 = same as minimum wage); (2 = > average of minimum wage); (1 = profit)         6       Advantages of ecotourism business profit trends       0; 1; 2       Profit from the ecotourism business per year (0 = down); (1 = stable); (2 = increasing)         8       Business supporting ecotourism       0; 1; 2       The existence of a business supporting cotourism in scuba diving (0 = none); (1 = exist and little contribute); (2 = available and greatly contribute)         9       Conservation funds allocation       0; 1; 2       Frequency of CSR funds provided by entrepreneurs (0 = not getting CSR); (1 = incidental); (2 = available and sufficient); (2 = available regularly)         1       Underwater beauty	12	Water depth		•
PCC); $(2 = under PCC)$ 2Local own revenue (PAD)0; 1; 23Age of labor0; 1; 24Job opportunities0; 1; 25Increasing0; 1; 26Advantages of ecotourism6Advantages of ecotourism7Ecotourism business profit trends8Business supporting ecotourism9Conservation funds allocation9Conservation funds allocation9Corporate social responsibility10Corporate social responsibility11Underwater beauty12Redustry (2); 1:13Security14Underwater beauty15Increasing16Advantages of ecotourism17Ecotourism business profit trends180; 1; 210Corporate social responsibility10Corporate social responsibility11Underwater beauty 2; 312Rehabilitation activities13Security14Underwater beauty 2; 315Harmony of society and tourists 2; 316Harmony of society and tourists 2; 317Frequency of rehabilitation activities 2; 318Harmony of society and tourists 2; 319Constant updeple10Corporate social netry11Tourist and community perception (0 = poor); (1 = Medium); (2 = Good); (3 = 2; 312Rehabilitation activities 313Security 314 <td>Econo</td> <td>mic Dimension</td> <td></td> <td></td>	Econo	mic Dimension		
3       Age of labor       0; 1; 2       The composition of the labor in the field of ecotourism business (0 = dominated by parents); (1 = parents and youth balanced); (2 = dominated by youth)         4       Job opportunities       0; 1; 2       Trend of local employment opportunities (0 = decreasing); (1 = constant); (2 = increasing)         5       Increasing the local people's income       0; 1; 2       Comparison between capital and profits (0 = loss); (1 = no profit); (2 = profit)         6       Advantages of ecotourism business profit trends       0; 1; 2       Profit from the ecotourism business per year (0 = down); (1 = stable); (2 = increasing)         7       Ecotourism business profit trends       0; 1; 2       Profit from the ecotourism business per year (0 = down); (1 = stable); (2 = increasing)         8       Business supporting ecotourism       0; 1; 2       Profit from the ecotourism business per year (0 = down); (1 = stable); (2 = increasing)         9       Conservation funds allocation       0; 1; 2       Funds provided for conservation (0 = not available) (1 = available, insufficient); (2 = available and sufficient)         10       Corporate social responsibility       0; 1; 2       Frequency of CSR funds provided by entrepreneurs (0 = not getting CSR); (1 = incidental); (2 = done regularly)         3       Security       0; 1; 1       Tourist perception of underwater beauty (0 = bad); (1 = Medium); (2 = Good); (3 = 2; 3         2       Rehabilitation activities       0;	1	Number of tourist visits	0; 1; 2	-
4       Job opportunities       0; 1; 2       Trend of local employment opportunities (0 = decreasing); (1 = constant); (2 = increasing)         5       Increasing the local people's income       0; 1; 2       Local community income level from ecotourism business (0 = < average of minimum wage); (1 = same as minimum wage); (2 = > average of minimum wage)         6       Advantages of ecotourism business profit trends       0; 1; 2       Profit from the ecotourism business per year (0 = down); (1 = stable); (2 = profit)         7       Ecotourism business profit trends       0; 1; 2       Profit from the ecotourism business per year (0 = down); (1 = stable); (2 = increasing)         8       Business supporting ecotourism       0; 1; 2       Profit from the ecotourism business per year (0 = down); (1 = stable); (2 = available increasing)         9       Conservation funds allocation       0; 1; 2       Frequency of CSR funds provided by entrepreneurs (0 = not getting CSR); (1 = increduardy); (2 = available and sufficient)         10       Corporate social responsibility       0; 1; 1       Tourist perception of underwater beauty (0 = bad); (1 = Medium); (2 = Good); (3 = 2; 3       Very good)         2       Rehabilitation activities       0; 1; 2       Trequency of rehabilitation activities in a year (0 = never done); (1 = done irregularly); (2 = done regularly)         3       Security       0; 1; Tourist and community perception (0 = poor); (1 = Medium); (2 = Good); (3 = 2; 3       Very good)         4 </td <td>2</td> <td>Local own revenue (PAD)</td> <td>0; 1; 2</td> <td></td>	2	Local own revenue (PAD)	0; 1; 2	
increasing)increasing)increasing)5Increasing the local people's income0; 1; 2Local community income level from ecotourism business (0 = < average of minimum wage); (1 = same as minimum wage); (2 = > average of minimum wage)6Advantages of ecotourism0; 1; 2Comparison between capital and profits (0 = loss); (1 = no profit); (2 = profit)7Ecotourism trendsbusinessprofit from the ecotourism business per year (0 = down); (1 = stable); (2 = encreasing)8Business supporting ecotourism trends0; 1; 2Profit from the ecotourism business supporting ecotourism in scuba diving (0 = none); (1 = exist and little contribute); (2 = exist and greatly contribute)9Conservation funds allocation 0; 1; 20; 1; 2Funds provided for conservation (0 = not available) (1 = available, insufficient); (2 = available and sufficient)10Corporate social responsibility 0; 1; 20; 1; 2Frequency of CSR funds provided by entrepreneurs (0 = not getting CSR); (1 = incidental); (2 = available regularly)2Rehabilitation activities 2; 30; 1; 2Frequency of rehabilitation activities in a year (0 = never done); (1 = done irregularly); (2 = done regularly)3Security 2; 30; 1; 1Tourist and community perception (0 = poor); (1 = Medium); (2 = Good); (3 = 2; 34Cleanliness 2; 30; 1; 1Tourist and community perception (0 = poor); (1 = Medium); (2 = Good); (3 = 2; 35Harmony of society and tourists 20; 1; 1Tourist and community perception (0 = poor); (1 = Medium); (2 = Good); (3 = 2; 36The ro	3	Age of labor	0; 1; 2	
incomeminimum wage); (1 = same as minimum wage); (2 = > average of minimum wage)6Advantages of ecotourism business0; 1; 2Comparison between capital and profits (0 = loss); (1 = no profit); (2 = profit)7Ecotourism business profit trends0; 1; 2Profit from the ecotourism business per year (0 = down); (1 = stable); (2 = increasing)8Business supporting ecotourism on funds allocation0; 1; 2The existence of a business supporting ecotourism in scuba diving (0 = none); (1 = exist and little contribute); (2 = exist and greatly contribute)9Conservation funds allocation or conservation funds allocation0; 1; 2Frequency of CSR funds provided by entrepreneurs (0 = not getting CSR); (1 = incidental); (2 = available regularly)10Corporate social responsibility of 1; 0; 1; 2Frequency of CSR funds provided by entrepreneurs (0 = not getting CSR); (1 = incidental); (2 = available regularly)2Rehabilitation activities irregularly); (2 = done regularly)0; 1; 23Security0; 1; 1Tourist perception of underwater beauty (0 = bad); (1 = Medium); (2 = Good); (3 = 2; 34Cleanliness 2; 30; 1; 1Tourist and community perception (0 = poor); (1 = Medium); (2 = Good); (3 = 2; 35Harmony of society and tourists 2; 30; 1; 1Tourist and community perception (0 = poor); (1 = Medium); (2 = Good); (3 = 2; 36The role of indigenous peoples 3; 40; 1; 1Tourist and community perception (0 = poor); (1 = Medium); (2 = 2; 36The role of indigenous peoples 40; 1; 1Thourist and community perception (0 = poo	4	Job opportunities		
business0; 1; 2Profit from the ecotourism business per year (0 = down); (1 = stable); (2 = increasing)8Business supporting ecotourism0; 1; 2Profit from the ecotourism business per year (0 = down); (1 = stable); (2 = increasing)9Conservation funds allocation0; 1; 2The existence of a business supporting ecotourism in scuba diving (0 = none); (1 = exist and greatly contribute)9Conservation funds allocation0; 1; 2Funds provided for conservation (0 = not available) (1 = available, insufficient); (2 = available and sufficient)10Corporate social responsibility0; 1; 2Frequency of CSR funds provided by entrepreneurs (0 = not getting CSR); (1 = incidental); (2 = available regularly)Socio Cultural Dimension1Underwater beauty0; 1; Tourist perception of underwater beauty (0 = bad); (1 = Medium); (2 = Good); (3 = 2; 32Rehabilitation activities0; 1; Tourist perception of underwater beauty (0 = nover done); (1 = done irregularly); (2 = done regularly)3Security0; 1; Tourist and community perception (0 = poor); (1 = Medium); (2 = Good); (3 = 2; 34Cleanliness0; 1; Tourist and community perception (0 = poor); (1 = Medium); (2 = Good); (3 = 2; 35Harmony of society and tourists0; 1; Comfort of local people and tourists (0 = uncomfortable); (1 = medium); (2 = 2; 36The role of indigenous peoples0; 1; The role of indigenous peoples in scuba diving ecotourism conservation (0 = have a no role); (1 = have a low role); (2 = have a role); (3 = have a significant role)7Stakeholder participation0; 1; The role of indigenous peoples in development (0 = have no role); (1 = have a		income		minimum wage); (1 = same as minimum wage); (2 = > average of minimum wage)
trendsincreasing)8Business supporting ecotourism0; 1; 2The existence of a business supporting ecotourism in scuba diving (0 = none); (1 = exist and little contribute); (2 = exist and greatly contribute)9Conservation funds allocation0; 1; 2Funds provided for conservation (0 = not available) (1 = available, insufficient); (2 = available and sufficient)10Corporate social responsibility0; 1; 2Frequency of CSR funds provided by entrepreneurs (0 = not getting CSR); (1 = incidental); (2 = available regularly)Socio Cultural Dimension0; 1; 7Tourist perception of underwater beauty (0 = bad); (1 = Medium); (2 = Good); (3 = 2; 32Rehabilitation activities0; 1; 7Frequency of rehabilitation activities in a year (0 = never done); (1 = done irregularly); (2 = done regularly)3Security0; 1; 7Tourist and community perception (0 = poor); (1 = Medium); (2 = Good); (3 = 2; 34Cleanliness0; 1; Comfort of local people and tourists (0 = uncomfortable); (1 = medium); (2 = 35Harmony of society and tourists0; 1; Comfort of local people and tourists (0 = uncomfortable); (1 = medium); (2 = 2; 36The role of indigenous peoples0; 1; The role of indigenous peoples0; 1; The role of indigenous peoples7Stakeholder participation0; 1; The role of stakeholders in development (0 = have n orole); (1 = have a low role); 2; 37Stakeholder participation0; 1; The role of stakeholders in development (0 = have n orole); (1 = have a low role); 2; 36The role of indigenous peoples0; 1; The role of stakeholders in developmen		business		
9Conservation funds allocation0; 1; 2Funds provided for conservation (0 = not available) (1 = available, insufficient); (2 = available and sufficient)10Corporate social responsibility0; 1; 2Frequency of CSR funds provided by entrepreneurs (0 = not getting CSR); (1 = incidental); (2 = available and sufficient)10Corporate social responsibility0; 1; 2Frequency of CSR funds provided by entrepreneurs (0 = not getting CSR); (1 = incidental); (2 = available regularly)Socio Cultural Dimension1Underwater beauty0; 1; Tourist perception of underwater beauty (0 = bad); (1 = Medium); (2 = Good); (3 = 2; 32Rehabilitation activities0; 1; 2Frequency of rehabilitation activities in a year (0 = never done); (1 = done irregularly); (2 = done regularly)3Security0; 1; Tourist and community perception (0 = poor); (1 = Medium); (2 = Good); (3 = 2; 34Cleanliness0; 1; Tourist and community perception (0 = poor); (1 = Medium); (2 = Good); (3 = 2; 35Harmony of society and tourists0; 1; Comfort of local people and tourists (0 = uncomfortable); (1 = medium); (2 = 2; 36The role of indigenous peoples0; 1; The role of indigenous peoples in scuba diving ecotourism conservation (0 = have a 2; 37Stakeholder participation0; 1; The role of stakeholders in development (0 = have a orole); (1 = have a low role); (2 = have a role); (3 = have a significant role)7Stakeholder participation0; 1; The role of stakeholders in development (0 = have no role); (1 = have a low role); (2 = have a role); (3 = have a significant role)		trends		increasing)
10       Corporate social responsibility       0; 1; 2       Frequency of CSR funds provided by entrepreneurs (0 = not getting CSR); (1 = incidental); (2 = available regularly)         Socio Cultural Dimension       1       Underwater beauty       0; 1; 7       Tourist perception of underwater beauty (0 = bad); (1 = Medium); (2 = Good); (3 = 2; 3       Very good)         2       Rehabilitation activities       0; 1; 7       Tourist perception of rehabilitation activities in a year (0 = never done); (1 = done irregularly); (2 = done regularly)         3       Security       0; 1; Tourist and community perception (0 = poor); (1 = Medium); (2 = Good); (3 = 2; 3       Very good)         4       Cleanliness       0; 1; Tourist and community perception (0 = poor); (1 = Medium); (2 = Good); (3 = 2; 3       Very good)         5       Harmony of society and tourists       0; 1; Comfort of local people and tourists (0 = uncomfortable); (1 = medium); (2 = 2; 3         6       The role of indigenous peoples       0; 1; The role of indigenous peoples       0; 1; The role of indigenous peoples in scuba diving ecotourism conservation (0 = have a zignificant role)         7       Stakeholder participation       0; 1; The role of stakeholders in development (0 = have no role); (1 = have a low role); (2 = have a role); (3 = have a significant role)		Business supporting ecotourism		exist and little contribute); (2 = exist and greatly contribute)
Socio Cultural Dimension         1       Underwater beauty       0; 1;       Tourist perception of underwater beauty (0 = bad); (1 = Medium); (2 = Good); (3 = 2; 3         2       Rehabilitation activities       0; 1;       Tourist perception of underwater beauty (0 = bad); (1 = Medium); (2 = Good); (3 = 2; 3         3       Security       0; 1;       Tourist and community perception (0 = poor); (1 = Medium); (2 = Good); (3 = 2; 3         4       Cleanliness       0; 1;       Tourist and community perception (0 = poor); (1 = Medium); (2 = Good); (3 = 2; 3         5       Harmony of society and tourists       0; 1;       Comfort of local people and tourists (0 = uncomfortable); (1 = medium); (2 = 3         6       The role of indigenous peoples       0; 1;       The role of indigenous peoples       0; 1;         7       Stakeholder participation       0; 1;       The role of stakeholders in development (0 = have no role); (1 = have a low role);         2; 3       (2 = have a role); (3 = have a significant role)		Conservation funds allocation		= available and sufficient)
1       Underwater beauty       0; 1;       Tourist perception of underwater beauty (0 = bad); (1 = Medium); (2 = Good); (3 = 2; 3         2       Rehabilitation activities       0; 1; 2       Frequency of rehabilitation activities in a year (0 = never done); (1 = done irregularly); (2 = done regularly)         3       Security       0; 1; 2       Frequency of rehabilitation activities in a year (0 = never done); (1 = done irregularly); (2 = done regularly)         4       Cleanliness       0; 1; Tourist and community perception (0 = poor); (1 = Medium); (2 = Good); (3 = 2; 3         5       Harmony of society and tourists       0; 1; Comfort of local people and tourists (0 = uncomfortable); (1 = medium); (2 = comfortable); (3 = very good)         6       The role of indigenous peoples       0; 1; The role of indigenous peoples       0; 1; The role of indigenous peoples in scuba diving ecotourism conservation (0 = have a norle); (1 = have a significant role)         7       Stakeholder participation       0; 1; The role of stakeholders in development (0 = have no role); (1 = have a low role); (2 = have a role); (3 = have a significant role)         7       Stakeholder participation       0; 1; Carbot explores in development (0 = have no role); (1 = have a low role); (2 = have a role); (3 = have a significant role)	10	Corporate social responsibility	0; 1; 2	
2: 3       Very good)         2       Rehabilitation activities       0; 1; 2       Frequency of rehabilitation activities in a year (0 = never done); (1 = done irregularly); (2 = done regularly)         3       Security       0; 1; 7       Tourist and community perception (0 = poor); (1 = Medium); (2 = Good); (3 = 2; 3         4       Cleanliness       0; 1; 7       Tourist and community perception (0 = poor); (1 = Medium); (2 = Good); (3 = 2; 3         5       Harmony of society and tourists       0; 1; 7       Comfort of local people and tourists (0 = uncomfortable); (1 = medium); (2 = 2; 3         6       The role of indigenous peoples       0; 1; 7       The role of indigenous peoples       0; 1; 7         7       Stakeholder participation       0; 1; 7       The role of stakeholders in development (0 = have no role); (1 = have a low role); (2 = have a role); (3 = have a significant role)				
2       Rehabilitation activities       0; 1; 2       Frequency of rehabilitation activities in a year (0 = never done); (1 = done irregularly); (2 = done regularly)         3       Security       0; 1; 7       Tourist and community perception (0 = poor); (1 = Medium); (2 = Good); (3 = 2; 3         4       Cleanliness       0; 1; 7       Tourist and community perception (0 = poor); (1 = Medium); (2 = Good); (3 = 2; 3         5       Harmony of society and tourists       0; 1; Comfort of local people and tourists (0 = uncomfortable); (1 = medium); (2 = 2; 3         6       The role of indigenous peoples       0; 1; The role of indigenous peoples       0; 1; The role of indigenous peoples in scuba diving ecotourism conservation (0 = have a role); (3 = have a significant role)         7       Stakeholder participation       0; 1; The role of stakeholders in development (0 = have no role); (1 = have a low role); (2 = have a role); (3 = have a significant role)	1	Underwater beauty		
3       Security       0; 1;       Tourist and community perception (0 = poor); (1 = Medium); (2 = Good); (3 = 2; 3         4       Cleanliness       0; 1;       Tourist and community perception (0 = poor); (1 = Medium); (2 = Good); (3 = 2; 3         5       Harmony of society and tourists       0; 1;       Tourist and community perception (0 = poor); (1 = Medium); (2 = Good); (3 = 2; 3         6       The role of indigenous peoples       0; 1;       Comfort of local people and tourists (0 = uncomfortable); (1 = medium); (2 = 2; 3         6       The role of indigenous peoples       0; 1;       The role of indigenous peoples in scuba diving ecotourism conservation (0 = have a role); (1 = have a low role); (2 = have a role); (3 = have a significant role)         7       Stakeholder participation       0; 1;       The role of stakeholders in development (0 = have no role); (1 = have a low role); (2 = have a role); (3 = have a significant role)	2	Rehabilitation activities		Frequency of rehabilitation activities in a year ( $0 = never$ done); ( $1 = done$ irregularly); ( $2 = done$ regularly)
4       Cleanliness       0; 1;       Tourist and community perception (0 = poor); (1 = Medium); (2 = Good); (3 = 2; 3         5       Harmony of society and tourists       0; 1;       Comfort of local people and tourists (0 = uncomfortable); (1 = medium); (2 = comfortable); (3 = very comfortable); (3 = very comfortable); (1 = medium); (2 = comfortable); (3 = very comfortable); (1 = medium); (2 = comfortable); (3 = very comfortable); (1 = medium); (2 = comfortable); (3 = very comfortable); (1 = medium); (2 = comfortable); (1 = have a low role); (1 = have a significant role)         7       Stakeholder participation       0; 1;       The role of stakeholders in development (0 = have no role); (1 = have a low role); (2 = have a role); (3 = have a significant role)	3	Security		Tourist and community perception $(0 = poor)$ ; $(1 = Medium)$ ; $(2 = Good)$ ; $(3 = Coord)$
<ul> <li>5 Harmony of society and tourists 0; 1; Comfort of local people and tourists (0 = uncomfortable); (1 = medium); (2 = comfortable); (3 = very comfortable)</li> <li>6 The role of indigenous peoples 0; 1; The role of indigenous peoples in scuba diving ecotourism conservation (0 = have no role); (1 = have a low role); (2 = have a role); (3 = have a significant role)</li> <li>7 Stakeholder participation 0; 1; The role of stakeholders in development (0 = have no role); (1 = have a low role); (2 = have a significant role)</li> </ul>	4	Cleanliness	0; 1;	Tourist and community perception $(0 = poor)$ ; $(1 = Medium)$ ; $(2 = Good)$ ; $(3 = Coord)$
6       The role of indigenous peoples       0; 1;       The role of indigenous peoples in scuba diving ecotourism conservation (0 = have no role); (1 = have a low role); (2 = have a role); (3 = have a significant role)         7       Stakeholder participation       0; 1;       The role of stakeholders in development (0 = have no role); (1 = have a low role); (2 = have a role); (3 = have a significant role)         7       Stakeholder participation       0; 1;       The role of stakeholders in development (0 = have no role); (1 = have a low role); (2 = have a role); (3 = have a significant role)	5	Harmony of society and tourists	0; 1;	Comfort of local people and tourists (0 = uncomfortable); (1 = medium); (2 =
7       Stakeholder participation       0; 1;       The role of stakeholders in development (0 = have no role); (1 = have a low role);         2; 3       (2 = have a role); (3 = have a significant role)	6	The role of indigenous peoples	0; 1;	The role of indigenous peoples in scuba diving ecotourism conservation (0 = have
	7	Stakeholder participation	0; 1;	The role of stakeholders in development ( $0 =$ have no role); ( $1 =$ have a low role);
	8	Social conflict		

#### D. B. WIYANTO et al.

No	Attribute	Score	Score Criteria
9	Local knowledge	0; 1; 2	= sometimes); (2 = never) Local community knowledge about scuba diving ecotourism (0 = low); (1 =
10	The role of government in	0; 1; 2	medium); (2 = height) The role of the government in guiding the community to preserve the environment
11	supervision The role of local community	0; 1; 2	(0 = none); (1 = through counseling); (2 = through counseling and joint action) The role of local community leaders in supporting government programs (0 = have
	leaders		no role); $(1 = have a role during the program); (2 = play an active role after the program and continue independently)$
12	Community empowerment program	0; 1; 2	Benefits of community empowerment programs $(0 = \text{none})$ ; $(1 = \text{available but not effectively used})$ ; $(2 = \text{available and continues effectively})$
13	Change in quality of life	0; 1; 2	Changes in the quality of life on local community $(0 = \text{decreased})$ ; $(1 = \text{constant})$ ; $(2 = \text{increasing})$
Legal	l and Institutional Dimensions		
1	Enforcement	0; 1; 2	The role of Pokmaswas in supervising violations ( $0 =$ have no role); ( $1 =$ the role is only supervising); ( $2 =$ play a role until reporting to the authorities)
2	Law and regulation	0; 1; 2	The level of compliance in carrying out the rules in the management document ( $0 = $ provisions in the document are not implemented); ( $1 =$ violation); ( $2 =$ there is no
3	Compliance in carrying out ecotourism management	0; 1; 2	violations) Conformity of regional policies with the provisions in the community ( $0 = $ contradictory); ( $1 = $ not contradictory); ( $2 = $ not contradictory and running well)
4	documents Policy synergy	0; 1; 2	Regional regulations supporting coastal management ( $0 = $ none); ( $1 = $ available but not working); ( $2 = $ available and running well)
5	Local government regulations	0; 1; 2	Customary law governing ecotourism management ( $0 = \text{none}$ ); ( $1 = \text{available but}$ not working); ( $2 = \text{available and running well}$ )
6	Customary law	0; 1; 2; 3	The existence and role of ecotourism groups (0 = none); (1 = exist, have no role); (2 = exist, have an incidental role); (3 = exist and have a very good role)
7	Ecotourism group	0; 1; 2; 3	The existence and role of Pokmaswas $(0 = \text{none})$ ; $(1 = \text{exist}$ , have no role); $(2 = \text{exist}$ , have an incidental role); $(3 = \text{exist}$ and plays a role in supervision)
8	Monitoring community group (Pokmaswas)	0; 1; 2; 3	The role of local government institutions $(0 = none)$ ; $(1 = exist, have no role)$ ; $(2 = exist, have an incidental role)$ ; $(3 = exists and have a good role)$
9	The role of the government	0; 1; 2; 3	The role of indigenous peoples in ecotourism management ( $0 = \text{none}$ ); ( $1 = \text{exist}$ , have no role); ( $2 = \text{exist}$ , have an incidental role); ( $3 = \text{exists}$ and have a good role)
10	The role of indigenous peoples	0; 1; 2; 3	The role of NGOs in ecotourism management $(0 = \text{none})$ ; $(1 = \text{exist}$ , have no role); $(2 = \text{exist}$ , have an incidental role); $(3 = \text{exists}$ and have a good role)
11	The Role of Non-Government Organizations (NGOs)	0; 1; 2	Availability of scuba diving ecotourism guides ( $0 = not$ yet available); ( $1 = available$ but still limited); ( $2 = sufficient available$ )
Infras	structure and Technology Dimension	IS	
1	The number of ecotourism diving spots	0; 1; 2	Number of dive spots $(0 = 1-2); (1 = 3-5); (2 => 5)$
2	Medical facility	0; 1; 2	Health Facilities and Infrastructure $(0 = not yet available)$ ; $(1 = available but still limited)$ ; $(2 = sufficient available)$
3	Restaurant	0; 1; 2	Availability of restaurants / stalls ( $0 = not$ yet available); ( $1 = available$ but still limited); ( $2 = sufficient available$ )
4	Lodging	0; 1; 2	Availability of lodging, inns, hotels ( $0 = not$ yet available); ( $1 = available$ but still limited); ( $2 = sufficient available$ )
5	Worship place	0; 1; 2	Availability of places of worship $(0 = not yet available); (1 = available but still limited); (2 = sufficient available)$
6	Diving equipment rental	0; 1; 2	Availability of diving equipment rental $(0 = not available)$ ; $(1 = available but still limited)$ ; $(2 = sufficient available)$
7	Supporting boat for scuba diving ecotourism	0; 1; 2	Availability of scuba diving ecotourism boat (0 = not yet available); (1 = available but still limited); (2 = sufficient available)
8	Availability of fresh water	0; 1; 2	Availability of fresh water (0 = not yet available); (1 = available but still limited); (2 = sufficient available)
9	Access to dive sites	0; 1; 2; 3	Ease of access to the dive sites $(0 = \text{very difficult})$ ; $(1 = \text{difficult})$ ; $(2 = \text{easy})$ ; $(3 = \text{very easy})$
10	Transport to the location of ecotourism	0; 1; 2	Transportation to the location of ecotourism ( $0 = not$ yet available); ( $1 = available$ but still limited); ( $2 = sufficient available$ )
11	Marketing of scuba diving site ecotourism (online)	0; 1; 2;	Marketing of scuba diving ecotourism sites (online) $(0 = \text{not yet available}); (1 = available but still limited}; (2 = sufficient available)$
12	Ease of accessing ecotourism information	0; 1; 2; 3	Ease of accessing ecotourism information ( $0 = \text{very difficult}$ ); ( $1 = \text{difficult}$ ); ( $2 = \text{easy}$ ); ( $3 = \text{very easy}$ )
13	Increased HR for technology mastery	0; 1; 2	Availability of facilities to improve the quality of human resources in technological mastery $(0 = \text{none})$ $(1 = \text{available but not utilized})$ $(2 = \text{available and useful})$

#### Multidimensional scaling (MDS) analysis

MDS analysis using the RapFish was chosen because it is proved to be more stable than other multivariate evaluation methods, such as factor analysis and multi-attribute utility theory (MAUT) [11].

The object observed during MDS analysis is mapped in two or three-dimensional space, thereby existing close to its origin. The ordination technique (distance determination) in MDS is in accordance with the euclidian distance where the dimensional space is stated in equation (1) [12]:

$$d = \sqrt{([x_1 - x_2]^2 + [y_1 - y_2]^2 [z_1 - z_2] + \dots)}$$
(1)

The point is then rounded off by regressing the euclidean distance (dij) from point i to j with its origin (dij), as stated in equation (2):

$$d_{ij} = a + \beta \,\,\delta ij + \varepsilon \tag{2}$$

The regression equation employed the least squared technique which is alternately derived from the root of euclidian distance (squared distance) often referred to as the ALSCAL algorithm, and the iteration principle, thereby making it capable of generating the smallest possible error value. According to *P. Kavanagh* [13], the ALSCAL algorithm increases the squared distance (*dijk*) to quadratic data (*origin point* = 0ijk), in three dimensions (i, j, k) and this is expressed using a formula called S-Stress, as stated in equation (3):

$$S = \sqrt{\frac{1}{m}} \sum_{k=1}^{m} \left[ \frac{\sum_{i} \sum_{j} (d_{ijk}^{2} - o_{2IJK}^{2})^{2}}{\sum_{i} \sum_{j} o_{ijk}^{4}} \right]$$
(3)

The squared distance is the weighted euclidean distance, which is stated in equation (4):

$$d_{ijk}^{2} = \sum_{a=1}^{i} W_{ka} (X_{ia} - X_{ja})^{2}$$
(4)

The position of the sustainability point is visualized through the horizontal and vertical axis. In addition to the rotation process, the position of the point is observed on the horizontal axis with a sustainability index value of 0% (Bad) and 100% (Good). Furthermore, the value of the sustainability index for each dimension is represented in the form of a kite diagram as shown in Table 2.

Table 2. Category index and status of sustainability for dive tourism [14]

Index Value		C	ategory
0-25	Bad	:	not sustainable
26 - 50	Low	:	almost unsustainable
51 - 75	Sufficient	:	simply sustainable
76–100	Good	:	very sustainable

#### Leverage analysis

This is used to determine the sensitive attributes and interventions conducted. The results from the leverage analysis are stated in terms of percentage (%) changes in the root mean square (RMS) of each attribute omitted in the ordination. Leverage analysis is conducted by observing the effect of each attribute which occurs in the RMS value, particularly on the x-axis or on the accountability scale. The attributes with the highest percentage are the most sensitive and tend to affect sustainability, therefore the greater the change in the root mean square (RMS), the more the sensitivity towards the improvement of the sustainability status [15].

#### Monte Carlo analysis

This analysis is used to verify the confidence level of the index value of each dimension and 95% was obtained. The Monte Carlo analysis aids in evaluating sustainability in order to discover the effect of scoring errors on each attribute. This is caused by procedural errors or when the attributes and variations are not properly understood [16]. These errors occur due to different scores awarded by the researcher, mistakes when entering data or missing information, and high-stress values [17].

### Stress and Coefficient of Determination Value $(R^2)$

The Stress and Coefficient of Determination (R2) values are aimed at validating the attributes studied in the MDS analysis and also to ensure that they are quite accurate and are accounted for scientifically. The results from this analysis are considered precise and detailed when the stress value is smaller than 0.25 (25%) and the coefficient of determination (R) approaches the value of 1.0 (100%) [17].

#### **Results and Discussion**

# Index value of sustainability status in scuba diving ecotourism based on ecological dimensions

The sustainability status for scuba diving ecotourism on the ecological dimension is measured using 12 attributes, selected in accordance with the availability and utilization of resources that describe the condition of the marine ecosystem. The results from the RapFish analysis of the ecological dimension have a sustainability index of 48.01 with an almost unsustainable status, as stated in figure 2. The leverage analysis of the ecological dimension shows three attributes that are sensitive to the sustainability index value, namely the dominance index of coral fish (2.43), the physical carrying capacity of scuba diving ecotourism (1.62) and the percentage of live coral coverage (1.44), as stated in figure 3. This dimension is the basis for managing coastal resources. The condition of a coastal area is observed from the dependence of the community on its ecosystems and the impact it has on the environment [18].




Fig. 2. RapFish ordination of the ecological dimension

**Fig. 3.** Leverage of elements of the ecological dimension of dive tourism on a sustainability scale of 0 to 100

# Index value of sustainability status in scuba diving ecotourism based on economic dimensions

This is measured using 10 attributes which are chosen in accordance with the parameters that tend to affect the people's welfare [19]. The results from scuba diving ecotourism at the USAT Liberty shipwreck site following the economic dimension obtained a score of 74.93 with a fairly sustainable status as shown in figure 4. The leverage analysis show that some attributes are sensitive and significantly influences the sustainability status derived from the economic dimension, such as supporting businesses (5.48), conservation of fund allocation (5.03) and

availability of corporate social responsibility funds derived from tourism entrepreneurs (4.09) as shown in figure 5.

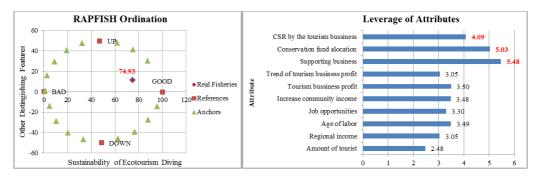
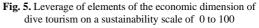


Fig. 4. RapFish ordination of the economic dimension



# Index value of sustainability status in scuba diving ecotourism based on social culture dimensions

The analysis of the sustainability status for scuba diving ecotourism in accordance with the socio-cultural dimension is carried out by evaluating 13 attributes that refer to numerous social factors that are considered important and affects the societal life of the community. The results from the RapFish evaluation on the socio-cultural dimension obtained a score of 80.23 with a very sustainable status as shown in figure 6. However, the results from the laverage analysis had a significant influence on sustainability under the socio-cultural dimension namely the knowledge of ecotourism by the local communities (4.78), stakeholder's participation (3.19), community empowerment program (3.18) as shown in figure 7.

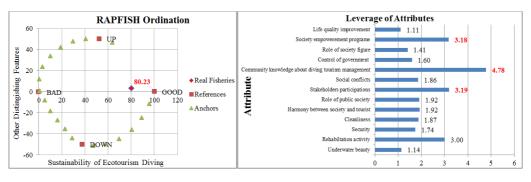
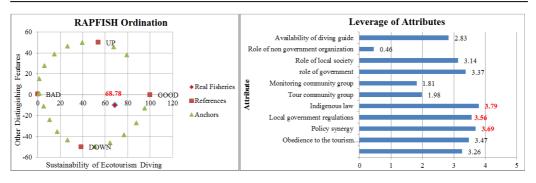


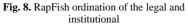
Fig. 6. RapFish ordination of the socio-culture dimension

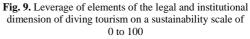
Fig. 7. Leverage of elements of the socio-culture dimension of dive tourism on a sustainability scale of 0 to 100

# Index value of sustainability status in scuba diving ecotourism based on legal and institutional dimension

This analysis is carried out by analyzing 11 attributes, with the legal and institutional dimension of society created to improve the welfare of the community. The results from the RapFish evaluation in accordance with this dimension obtained a score of 68.78 with a fairly sustainable status. Meanwhile, the results from the laverage analysis on this dimension are customary law (3.79), policy synergy (3.69), and local government regulations on scuba diving ecotourism conservation (3.56) as shown in figures 8 and 9 respectively.







# Index value of sustainability status in scuba diving ecotourism based on infrastructure and technology dimensions

Indicators of infrastructure and technology dimensions consist of 13 attributes. The sustainability of scuba diving ecotourism obtained a score of 76.66 with a very sustainable status. Following the results from the leverage analysis, several attributes serve as the lever factor in this dimensions, such as places of worship or religious house (4.33), public transportation to locations (3.97), and health facilities (2.66). The lack of supporting ecotourism facilities such as places of worship, public transportation and health facilities inconveniences the tourists. These facilities need to be beneficial to and managed by the local community [20]. The results from the ordination and leverage analysis are shown in figures 10 and 11 respectively.

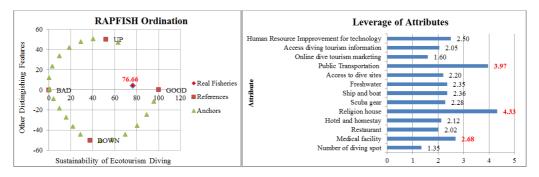
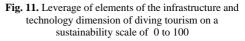


Fig. 10. RapFish ordination of the infrastructure and technology dimension



#### Analysis of multidimensional sustainability status

The analysis of the 5-dimensional RapFish showed several results with an almost unsustainable status, while the economic, legal and institutional dimensions are quite sustainable. The socio-cultural and infrastructure-technology had a very sustainable status. The Montecarlo analysis is displayed in the form of Stress (S) values, while the results from the RapFish and Monte Carlo analysis obtained minute differences, below 5%. These results are also supported by the coefficient of determination ( $R^2$ ) for each dimension at 95%, which show the confidence level of the index value. Also, the stability of the sustainability score is illustrated by the value of *goodness of fit* or stress < 0.25 [21]. The results from the analysis of the total dimensions are shown in table 3 and figure 12.

Dimensions of		Sustainability Index					Parameter	
Sustainability		Score RapFish	Monte Carlo	Variation	Variation (%)	Status	R2 (%)	Stress (%)
Ecology		48.01	47.72	0.29	0.6	almost unsustainable	95.25	13.69
Economy		74.93	72.49	2.44	3.26	simply sustainable	95.36	13.44
Socio-culture		80.23	77.31	2.92	3.64	very sustainable	95.88	12.52
Legal and Institutional		68.78	66.88	1.90	2.76	simply sustainable	95.41	13.36
Infrastructure Technology	and	76.66	76.46	0.20	0.26	very sustainable	95.82	12.57

Table 3. The results of the sustainability analysis of scuba diving ecotourism conservation in Tulamben-Bali

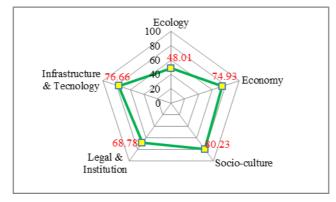


Fig. 12. Kite Diagram of the sustainability status in scuba diving ecotourism conservation at USAT Liberty Tulamben

Sustainability is an important factor for the improvement of ecotourism in developing countries, this is because sustainable management is the key to the competitiveness of tourism destinations [22]. The results from the analysis of the sustainability are selected in accordance with the sensitive attributes on the ecological, economic, legal and institutional dimensions which had unsustainable and quite sustainable status. These sensitive attributes tend to affect the sustainability status of the fisheries resources, therefore it is used as a reference in the selection of management strategies [21]. The sensitive attributes for the three dimensions are shown in table 4 and figure 13.

Table 4. The RMS value of each dimension based on sensitive attributes in leverage analysis	Table 4.	The RMS	value of each	dimension bas	sed on sensitive	attributes in lo	everage analysis
---	----------	---------	---------------	---------------	------------------	------------------	------------------

Dimension	Attribute	Root Mean Square (RMS)
Ecology	Dominance index of coral fishes	2.43
	The physical carrying capacity of diving tourism	1.62
	Percentage of life coral coverage	1.44
Economy	Supporting business	5.48
•	Conservation fund allocation	5.03
	CSR by the tourism business	4.09
legal and institutional	Indigenous law	3.79
-	Policy synergy	3.69
	Local government regulations	3.56

The sensitive attributes are required in order to improve the sustainability status of scuba diving ecotourism in the "USAT Liberty" shipwreck site. The priority to improve it is carried out on the ecological dimensions, such as the dominance index of coral fish, the physical carrying capacity of scuba diving ecotourism, and the percentage of live coral coverage. In addition, the economic dimension consists of the type of supporting business, the conservation fund allocation, the availability of CSR funds while the legal and institutional dimensions

involve the customary law in ecotourism management, the synergy of local government policies and regulations.

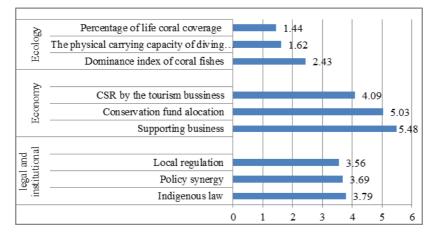


Fig. 13. Sensitive attributes of each dimension from the results of leverage analysis

The results from the evaluation of the dominance index of coral fish at Tulamben waters are high. Due to this condition, the indicator tends to influence the sustainability analysis of the ecological dimension. The result from the dominance index of coral fish, which values from 0.6-1.0, indicates high dominance, and it is included in the high category. This means that the sea is dominated by several coral fish species with an increase in the sensitive attributes of the dominance due to the supportive maintenance of its health and growth [23]. Furthermore, the physical carrying capacity of "USAT Liberty" consists of 306 divers and in 2014, the number of divers increased to 173 people daily [24]. In accordance with the data on the carrying capacity, it is observed that the utilization of the coral reef ecosystem is still below its limit. The result from the analysis of the percentage of coral coverage at the study site is 24.50%, this condition is included in the category of moderate damage [25, 26], and with the highest sensitivity for coral reef vulnerability [27]. The Bali provincial government, Karangasem regency government, Tulamben village customary holders and Tulamben Dive Guide Organization (OPST) have made some rehabilitation efforts such as constructing hexadomes (artificial reefs) and coral reef transplants from 2015 till date. Furthermore, efforts to improve the condition of the coral reef ecosystem are continually being carried out.

The sensitive attributes on the businesses supporting scuba diving ecotourism need to be carried out by involving the local communities. The involvement of the community in Tulamben ecotourism is only a small part that acts as a dive tourism guide while the larger aspect acts as the carriers of the diving equipment. The development of marine tourism tends to support micro, small and medium businesses and the local community basically needs to be involved. Types of micro and small businesses in the secondary marine tourism sector are souvenir and food sellers, coconut traders and tour guides [28]. Rehabilitation and conservation efforts to improve the condition of the ecosystem need to be conducted. The results from the analysis of the percentage of coral coverage in the "USAT Liberty" shipwreck site is in the category of moderate damage (24.50%), therefore efforts to rehabilitate it need to be carried out, however, the attempt is constrained because of funds. The allocation of funds for rehabilitation and conservation of coral reefs on the site is available although it is not sufficient. Entrepreneurs in the tourism sector play a huge role in the local community because the presence of business owners offers economic and social benefits [29]. In accordance with the results from interviewing the local communities, the CSR received is incidental. The indigenes

receive CSR funds only at certain times and its allocation needs to be applied routinely. The CSR allocation funds derived from scuba diving ecotourism entrepreneurs tend to be in the form of training to hone the skills of the inhabitants as internationally certified dive guides.

The legal framework in managing marine and coastal resources needs to be prioritized by the government to maintain its sustainability. This is aimed at preventing damages caused by various community activities. In addition, it is used as a reference and evaluation guide for all activities involved in the utilization of the coastal and marine areas [30]. The results from interviewing the traditional leaders in Tulamben village stated that customary law was initiated to regulate ecotourism for scuba diving, such as the prohibition of fishing due to the fact that it is not environmentally friendly. Their involvement in the enforcement of this law is needed to maintain and sustain the preservation of ecotourism diving scuba environment.

Effective support for conservation programs and the enactment of strict laws is important to address the threat of loss of diversity [30]. In addition, the function of the customary law in the utilization of fisheries resources is not only to make the community comply rather it is for every human activity to be following the carrying capacity of the environment. This simply means that it has ecological, socio-economic and political functions. [31, 32]. The synergy of policies on the management of scuba diving ecotourism between the Provincial Government of Bali, the Regional Government of Karangasem Regency and the local village of Tulamben needs to be carried out to develop regulations and planning systems for its conservation. Efforts to improve environmental sustainability in the scuba diving tourism sector are carried out, in collaboration with local policymakers, scientists, governance, organizations and national authorities [33]. Furthermore, other attempts carried out by the government and related institutions are involving the community to participate in planning, implementing and evaluating coastal management programs [30]. Building a regulatory system is required to formulate a legal basis for tourism management [34].

The USAT Liberty shipwreck site which is the cultural heritage for scuba diving ecotourism is under pressure from ecological, economic, legal and institutional dimensions, with its coastal areas vulnerable to damage due to the activities of tourist [35]. Despite this fact, marine tourism remains the most developed attractive destinations [36, 37]. Tourism and environmental activities are interrelated because it involves numerous tourist exercises that have an impact on the environment, economy, physical, and social life [38, 39].

#### Conclusions

The USAT Liberty shipwreck site is the cultural heritage for a scuba diving ecotourism and this is proven by the RapFish score on ecological dimension which is 48.01 with an almost unsustainable status. The scores on the economic, legal and institutional dimensions are 74.93 and 68.78 respectively with quite a sustainable status. Furthermore, the scores on socio-culture, infrastructure and technology are 80.23 and 76.66, respectively with a very sustainable status.

The improvement of the sensitivity attribute is carried out on the dominance index of coral fish, physical carrying capacity of divers, percentage of live coral coverage (ecological dimension), type of supporting business, conservation fund allocation, availability of CSR funds by the entrepreneurs (economic dimension), customary law for the conservation of ecotourism, synergy of local government policies and regulations (legal and institutional dimension).

All three dimensions indicate adequate conditions that support the sustainability and conservation of the cultural heritage in the "USAT Liberty" shipwreck site. To solve the problem associated with the conservation of the cultural heritage certain strategic steps needs to be implemented, namely (1) rehabilitation of the coral reef ecosystems, (2) establishment of either small or medium businesses that support scuba diving ecotourism in the local communities, (3) improvement of the planning and management system, (4) establishment of

environmental legislation and law enforcement system, (5) implementation of a legislative system concerned with the practice of ecotourism.

### Acknowledgements

The authors are grateful to the Lembaga Pengelola Dana Pendidikan (LPDP-BUDI DN) for providing the doctoral scholarship during this study. The authors are also grateful to the Faculty of Fisheries and Marine Science at Brawijaya University and the Udayana University for all facilities provided.

### **Funding body**

This research fund is supported by the Lembaga Pengelola Dana Pendidikan (LPDP-BUDI DN) Ministry of Finance the Republic of Indonesia with the Contract Number: PRJ-6470/LPDP.3/2016.

## References

- [1] S. Gossling, *Ecotourism : A Means to Safeguard Biodiversity and Ecosystem Functions?* Journal Ecological Economics, 29, 1999, pp. 303-320.
- [2] B. Subhan, H.H. Maduppa, D. Arafat, M.R. Himawan, H.C. Ramadhana, R.A. Pasaribu, A. Bramandito, D. Khairudi, M.I. Panggarbesi, Tropical Marine Life Tulamben (Kehidupan Laut Tropis Tulamben), IPB Press, Bogor-Indonesia, 2014, p. 134.
- [3] N.N.H. Ridwan, S. Husrin, G. Kusumah, USAT Liberty Shipwreck Site in Tulamben, Karang Asem Regency, Bali Is Under Threats, Jurnal Arkeologi Bawah Air, 7, 2013, pp. 1-12.
- [4] E. Turak, L. DeVantier, Coral Biodiversity, Marine Tourism and Conservation Priorities in El Nido, Palawan, Philippines, Final Report to El Nido Foundation, 2010.
- [5] A. Viduka, Managing Underwater Cultural Heritage: A Case Study of SS Yongala, Extreme Heritage Part 2, Historic Environment, 2, 2011, pp. 12-18.
- [6] S.H. Tsaur, Y.C. Lin, J.H. Lin, Evaluating Ecotourism Sustainability from the Integrated Perspective of Resource, Community and Tourism, Journal Tourism Management, 27, 2006, p. 640-53.
- [7] H. Zhang, S.L. Lei, A Structural Model of Residents' Intention to Participate in Ecotourism: The Case of a Wetland Community, Journal Tourism Management, 33, pp. 916-25.
- [8] C. Marcussen, Multidimensional Scaling in Tourism Literature, Journal Tourism Management Perspectives, 12, 2014, pp. 31-40.
- [9] A. Nurhayati, A.H. Purnomo, A Case Study on Sustainability Analysis of Fisheries in Pangandaran, West Java Province, Journal of Agricultural Science and Technology B4, 2014, pp. 1-16.
- [10] Z. Hidayah, Modeling System Dynamics with Game Approach (Dynamic Model Game) for Coastal Governance: A case study of Madura Strait (Pemodelan Dinamika Sistem Dengan Pendekatan Permainan (Dinamic Game Model) Untuk Tata Kelola Wilayah Pesisir : Studi Kasus Selat Madura), PhD Thesis Institut Teknologi Sepuluh, November, 2017 p. 235
- [11] T.J. Pitcher, D. Preikshot, *RAPFISH: A Rapid Appraisal Technique to Evaluate the Sustainability Status of Fisheries*, Journal Fisheries Research, 49, 2001, pp. 255–70.
- [12] A. Fauzi, S. Anna, Evaluation of Fisheries Development Sustainability Status: Rapfish Approach Application (Evaluasi Status Keberlanjutan Pembangunan Perikanan: Aplikasi Pendekatan Rapfish), Jurnal Pesisir dan Laut, 4, 2002, pp. 43-55.
- [13] P. Kavanagh, Rapid Appraisal of Fisheries (RAPFISH) Project. RAPFISH Software

Description (For Microsoft Excel), Vancouver: University of British Columbia, 2001.

- [14] A. Nurhayati, I. Aisah, A.K. Supriatna, Model Development of A Synergistic Sustainable Marine Ecotourism - A Case Study in Pangandaran Region, West Java Province, Indonesia, Sustainability, 11, 2019, pp. 1-16.
- [15] M. Mahida, H. Kusumartono, G.P. Permana, Multidimensional Scaling Approach to Assess Sustainability Status of Lake Maninjau, Jurnal Sosial Ekonomi Pekerjaan Umum, 11, 2019, pp. 29-43.
- [16] R. Nandini, A. Kusumandari, T. Gunawan, R. Sadono, Multidimensional Scaling Approach to Evaluate the Level of Community Forestry Sustainability in Babak Watershed, Lombok Island, West Nusa Tenggara, Indonesian Journal of Spatial and Regional Analysis, 31, 2017, pp. 28-42.
- [17] P. Kavanagh, T.J. Pitcher, Implementing Microsoft Excel Software For Rapfish: A Technique For The Rapid Appraisal of Fisheries Status; Fisheries Centre Research Reports; The Fisheries Centre, University of British Columbia, Vancouver, BC, Canada, 2004, p. 75.
- [18] Andronicus, F. Yulianda, A. Fahruddin, Sustainability Study of Ecotourism Management Based on Regional Protection in Bahol coastal village, North Minahasa, North Sulawesi (Kajian Keberlanjutan Pengelolaan Ekowisata Berbasis Daerah Perlindungan (DPL) Di Pesisir Desa Bahol, Minahasa Utara, Sulawesi Utara), Journal of Engineering and Management in Industrial System, 4, 2016, pp.1-10.
- [19] E.F. Rozy, Y. Koswara, Characteristics of infrastructure supporting tourism of Sanggar Tulungagung Regency (Karakteristik Infrastruktur Pendukung Wisata Pantai Sanggar Kabupaten Tulungagung), Jurnal Teknik Institut Teknologi Sepuluh, 6, 2017, pp. 651-655.
- [20] Fitrianti, R. Sri, M.M. Kamal, R. Kurnia, Sustainability Analysis of Flying Fish Fisheries in Takalar, South Sulawesi, Jurnal Ilmu Ilmu Perairan, Pesisir dan Perikanan, 3, 2014, pp. 118-27.
- [21] S. Suddin, A. Hakim, J. Batoro, L. Hakim, Sustainable Tourism in Boti Dalam Village, Timor, Indonesia, Journal of Environmental Science, Toxicology and Food Technology, 11, 2017, pp. 63-68.
- [22] E.P. Odum, Fundamentals of Ecology. W.B. Saunders Company, Philadelphia, London. Alih Bahasa oleh: Samingan T. dan B. Srigandono. Gajah Mada University Press, Yogyakarta, 1993.
- [23] M.F.G Rizaldy, I.B. Suryawan, Study of Physical Carrying Capacity of Marine Tourism, Usat Liberty Wreck in Tulamben Village, Bali (Studi Daya Dukung Fisik Wisata Bahari Usat Liberty Wreck Di Desa Tulamben Bali), Jurnal Destinasi Ekowisata, 7, 2019, pp. 163–67.
- [24] S. English, C. Wilkinson, V. Baker, Survey Manual For Tropical Marine Resources, 2nd Edition, Australian Institute of Marine Science, Townsville, Australia, 1997, p.336.
- [25] C. Wilkinson, Status of Coral Reefs of the World, Global Coral Reef Monitoring Networ, Australia, 2008, p. 298.
- [26] H. Riniwati, N. Harahab, A Vulnerability Analysis of Coral Reefs in Coastal Ecotourism Areas for Conservation Management, **Diversity**, **11**, 2019, pp. 1-15.
- [27] T. Friliyantin, A. Vitayala, A. Munandar, Micro and Small Business Development Strategy for the Marine Tourism Sector in the Small Island (Case Study of Bunaken Island, Manado City, North Sulawesi), (Strategi Pengembangan Usaha Mikro Dan Kecil Sektor Wisata Bahari Di Pulau Kecil (Studi Kasus Pulau Bunaken, Kota Manado, Sulawesi Utara)." Jurnal Manajemen Pengembangan Industri Kecil Menengah, 6, 2011, pp. 55-63.
- [28] C. Townsend, Dive Tourism, Sustainable Tourism and Social Responsibility: A Growing Agenda. Chapter 7, Third Edit, Elsevier Ltd, 2008, pp. 139-152.
- [29] Berhitu, S. Hutabarat, D. Suprapto, Multi Dimension Scale Analysis Approach to Evaluate

Sustainability in the Management of Ambon City Coastal Area, Journal of Oceanography and Marine Research, 4, 2016, pp. 1-12.

- [30] S. Chanthavong, I.E. Bout Jr, Conservation Status of Plant Diversity at Dong Na Tard Provincial Protected Area, Lao People' Democratic Republic, International Journal of Conservation Science, 10(2), 2019, pp. 393-402.
- [31] A.A. Fadlun, Juridical Study of Sasi as a Community-Based Natural Resource Model in Central Maluku, (Kajian Yuridis terhadap Sasi sebagai Model Sumberdaya Alam Berbasis Masyarakat di Maluku Tengah), Magister Thesis, Program Ilmu Hukum, Universitas Sam Ratulangi Manado, 2006.
- [32] N.P.R. Persada, F.M. Mangunjaya, I.S.L. Tobing, Sasi as a Nature Conservation Culture in the Maluku Islands (Sasi Sebagai Budaya Konservasi Alam di Kepulauan Maluku), Jurnal Ilmu dan Budaya, 41, 2018, pp. 6869-6900.
- [33] S. Lucrezi, M. Saayman, Sustainable Scuba Diving Tourism and Resource Use: Perspectives and Experiences of Operators in Mozambique and Italy, Journal of Cleaner Production, 168, 2017, pp. 632-644. https://doi.org/10.1016/j.jclepro.2017.09.041
- [34] J. Qin, P. Zhang, G. Deng, L. Chen, A Study on Eco-Tourism and Sustainable Development of Economic Underdevelopment Areas-An Example from Kanas Nature Reserve, Xingjiang Province, Northwest China, Journal Scientific Research, 5, 2014, pp. 170-79.
- [35] Z. Pinto, Study of Coastal Community Behavior that Results in Environmental Damage (Case Study in Kuwaru Beach, Poncosari Village, Srambat District, Bantul Regency, DIY Province, (Kajian Perilaku Masyarakat Pesisir yang Mengakibatkan Kerusakan Lingkungan (Studi Kasus di Pantai Kuwaru, Desa Poncosari, Kecamatan Srandakan, Kabupaten Bantul, Provinsi DIY), Jurnal Wilayah dan Lingkungan, 3, 2015, pp. 163-174.
- [36] C.M. Hall, *Trends in Ocean and Coastal Tourism: the end of the last frontier*? **Ocean and Coastal Management**, **44**, 2001, pp. 601-618.
- [37] S. Zahedi, **Tourism Impact on Coastal Environment**. WIT Transactions on the Built Environment, **99**, 2008, pp. 45-57.
- [38] F. Shafei, B. Mohamed, *Tourism and the environment: Issues of Concern and Sustainability of Southern Part of the Caspian Sea Coastal Areas*, Journal of Sustainable Development, 5(3), 2012, pp. 2-15.
- [39] M.G. Rabbany, S. Afrin, A. Rahman, F. Islam, F. Hoque, *Environmental Effects of Tourism*, American Journal of Environment, Energy and Power Research, 1(7), 2013, pp. 117-130.

Received: March 5, 2020 Accepted: November 28, 2020